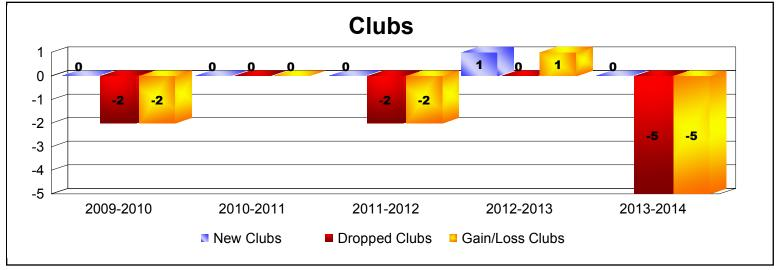
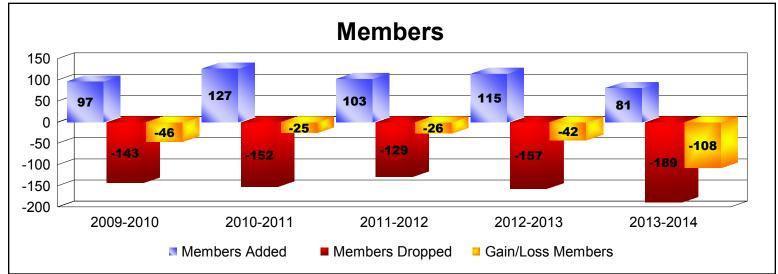
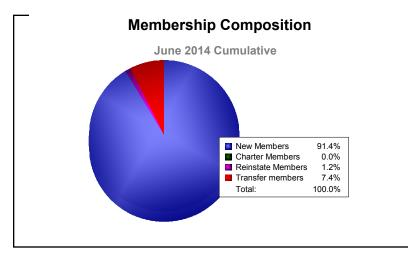
District 101 A

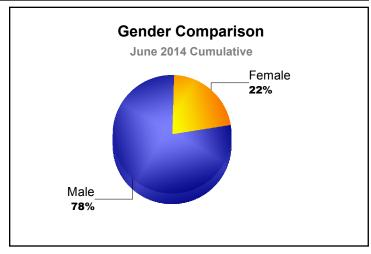
As of June 2014 Cumulative

Year	New Clubs	Dropped Clubs	Gain/ Loss Clubs	New Members	Charter Members	Reinstate Members	Transfer Members	Total Member Added	Total Members Dropped	Gain/ Loss Members
2009-2010	0	-2	-2	71	0	1	25	97	-143	-46
2010-2011	0	0	0	111	0	5	11	127	-152	-25
2011-2012	0	-2	-2	92	0	0	11	103	-129	-26
2012-2013	1	0	1	82	22	0	11	115	-157	-42
2013-2014	0	-5	-5	74	0	1	6	81	-189	-108
Average	0	-2	-2	86	4	1	13	105	-154	-49









MBR0065 Page 1 of 1 9/2/2014 12:30:53PM